The Government has announced (https://www.parliament.uk/business/publications/written-questions-answersstatements/written-statement/Commons/2020-03-23/HCWS176/) that it will not publish any school or college level educational performance data based on tests, assessments or exams for 2020. This update published <u>here</u> (https://www.gov.uk/government/publications/coronavirus-covid-19-school-and-college-performance-measures) clarifies what this means for the way school and college accountability will operate for 2019/20.

Plumpton Primary School (URN: 114410)

Writing

Key stage 2

This is revised data for 2018/19.

Progress in reading, writing and maths

Reading

Number of pupils = 12

Pupils with adjusted scores = 0

Well above average 4.22

Confidence interval 0.7 to 7.7

Number of pupils = 12

Pupils with adjusted scores = 0

Average -0.28

Confidence interval -3.5 to 2.9

Maths

Number of pupils = 12

Pupils with adjusted scores = 0

Average 1.71

Confidence interval -1.3 to 4.8

Reading, writing and maths combined

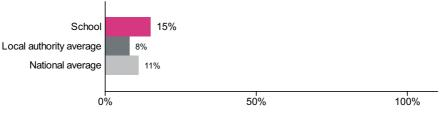
Percentage of pupils achieving the expected standard or higher

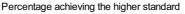
Number of pupils = 13



Percentage of pupils achieving the higher standard

Number of pupils = 13

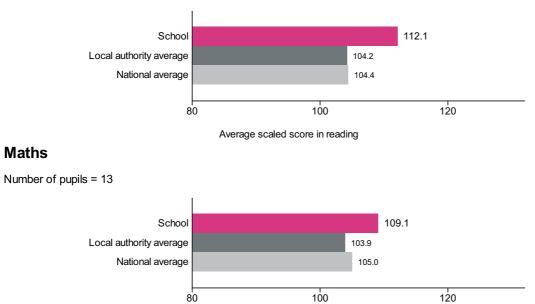




Average scaled score in:

Reading

Number of pupils = 13



100

Average scaled score in maths

80